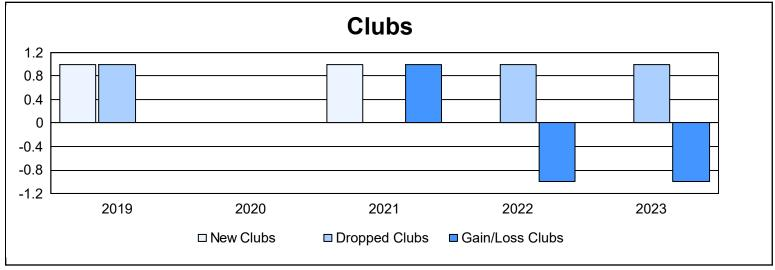
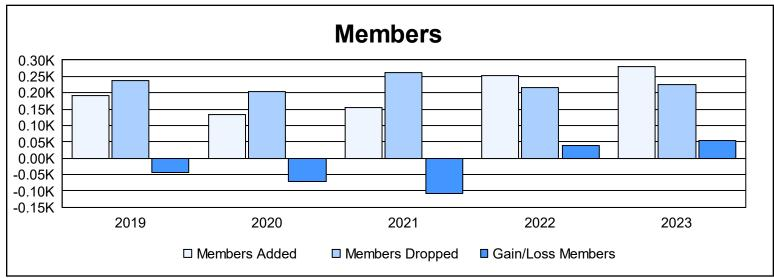
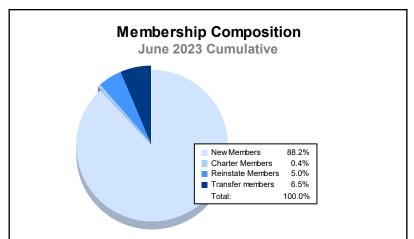
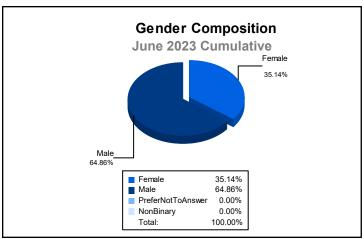
District 5M 2 As of June 2023 Cumulative

Year	New Clubs	Dropped Clubs	Gain/ Loss Clubs	New Members	Charter Members	Reinstate Members	Transfer Members	Total Member Added	Total Members Dropped	Gain/ Loss Members
2018-2019	1	1	0	151	29	7	5	192	236	-44
2019-2020	0	0	0	118	3	8	3	132	203	-71
2020-2021	1	0	1	109	38	4	4	155	263	-108
2021-2022	0	1	-1	241	2	4	7	254	216	38
2022-2023	0	1	-1	246	1	14	18	279	224	55
Average	0	1	0	173	15	7	7	202	228	-26









MBR0065 Page 2 of 2 5/10/2024 0:26:46PM